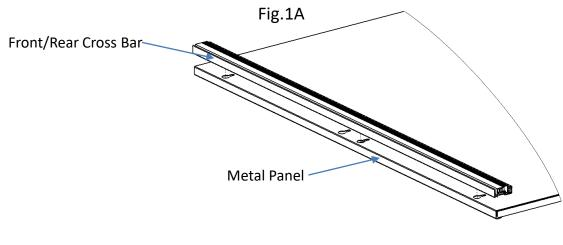


Installation Instructions for Individual Roller Tracks

Any questions about parts or installations ,please contact Sungal Customer Service at (203)227-1917

Step 1



 Insert the 3 back positioning screws of Cross Bar into the keyhole slots and then slide into locking position

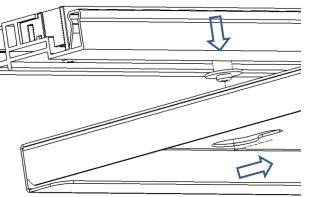
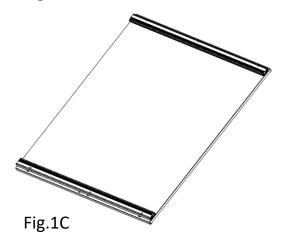


Fig.1B

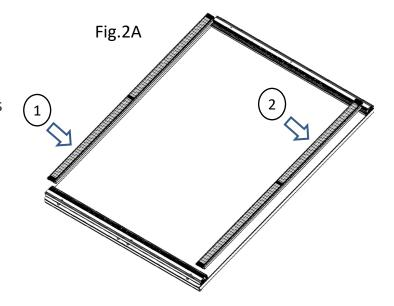
 Completed Cross Bar installation



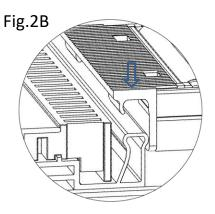


Step 2

• Install left and right Individual Roller Tracks

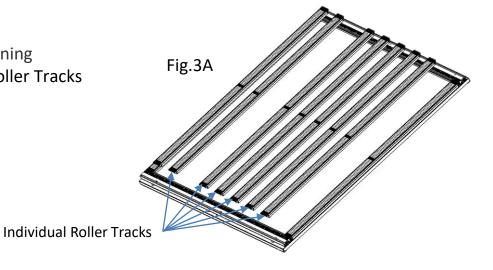


 Press Individual Roller Tracks into Cross Bar until snapped into place



Step 3

Install remaining
Individual Roller Tracks





• Completed Individual Roller Tracks installation



Step 4

- Insert Front Rail into Front Cross Bar
- Install Dividers on the Roller Mat

